


DIY Corrugated Sheets Installation Guide

SUNTUF Beehive | SUNTUF Iron/Greca | PALRUF Iron/Greca





Easy to install



Hail & impact resistant



UV resistance



Minimal maintenance







Before Installation

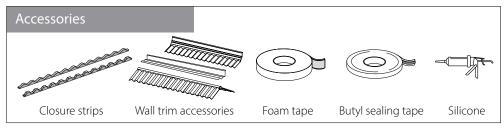
Safety comes first

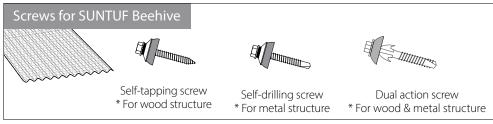
When installing roofing sheets or doing maintenance work, always use ladders or crawl boards, supported by minimum three roof structural elements.



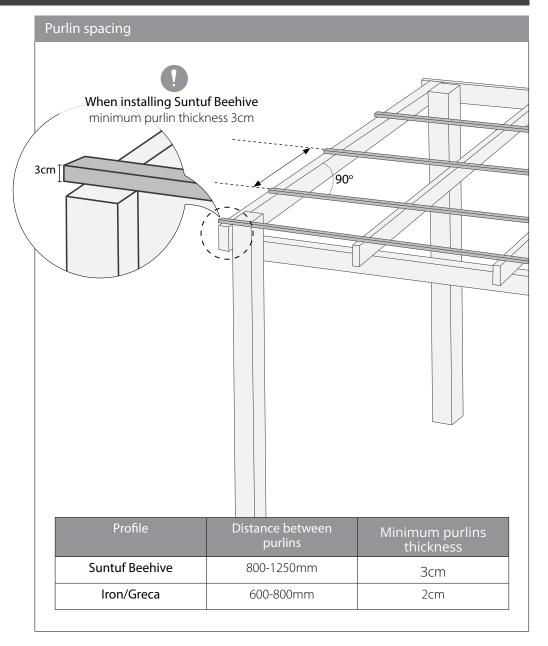
Do not step directly on the sheets between the purlins!

Required tools Drill Electric screwdriver Ladder Jigsaw or circular saw Measuring tape

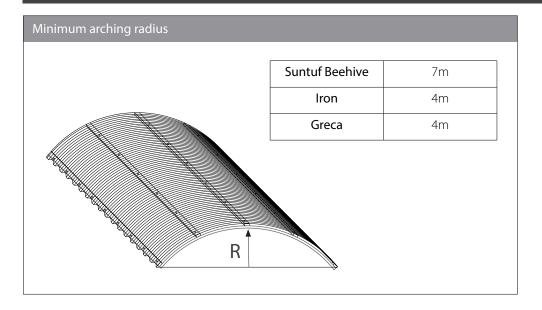


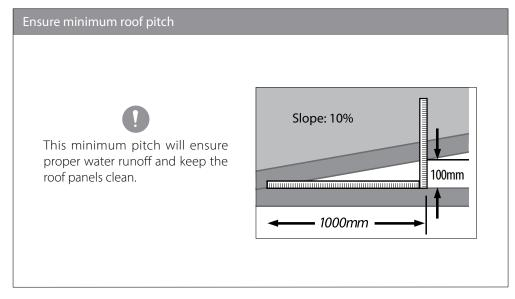


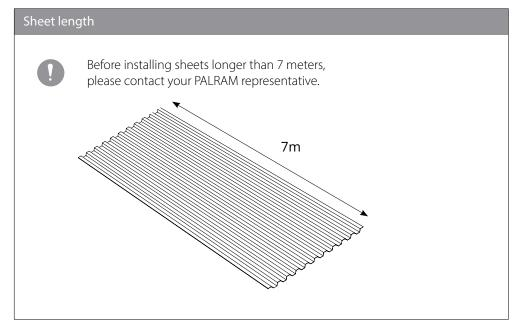


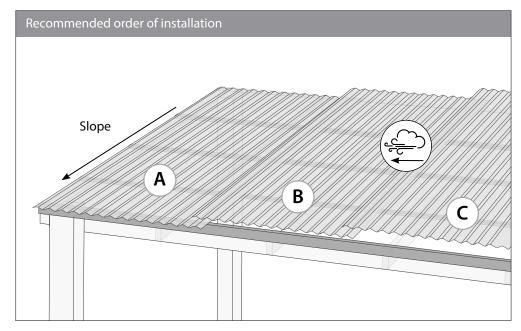


Before Installation





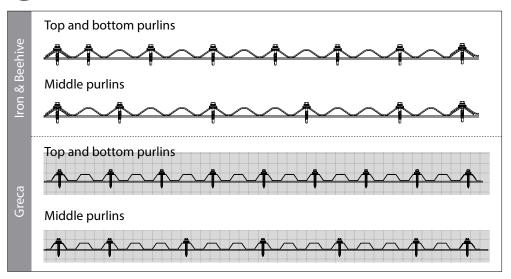




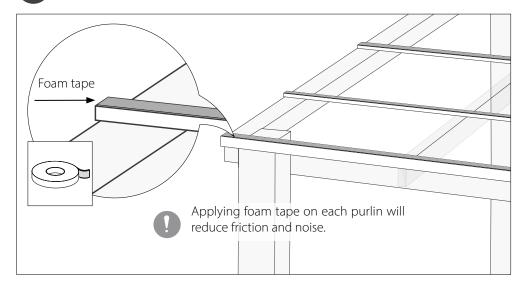
Installation



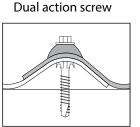
Screw scheme

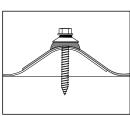


1 Foam tape application

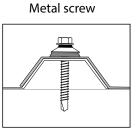


Overlap



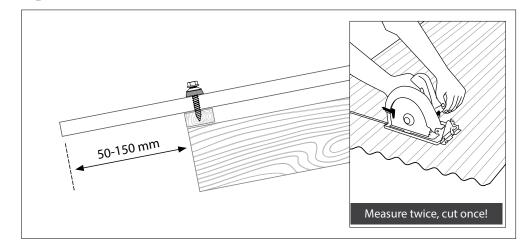


Wood screw



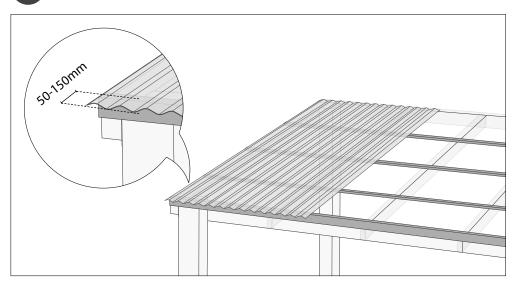
- When installing Suntuf Beehive with dual action screws, pre-drilling is only required at the overlap corrugation.
- When installing SUNTUF/ PALRUF panels it is necessary to pre-drill 10 mm holes at all fixing points.

Measuring and cutting

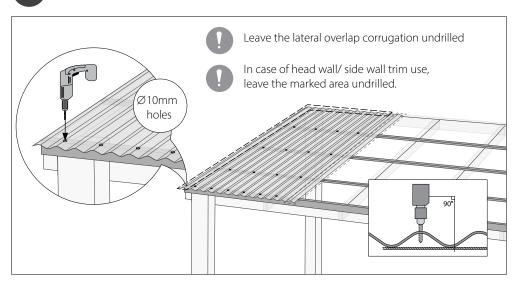


Installation

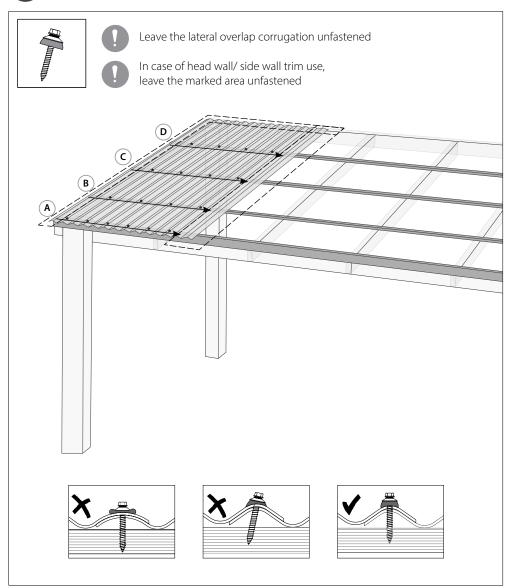
3 Setting the first sheet



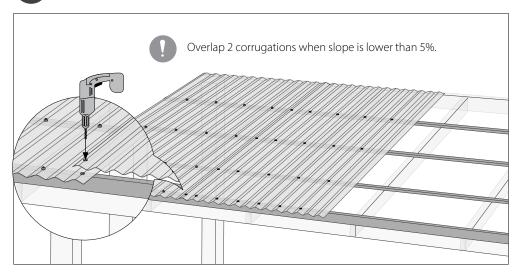
4 Drilling the first sheet



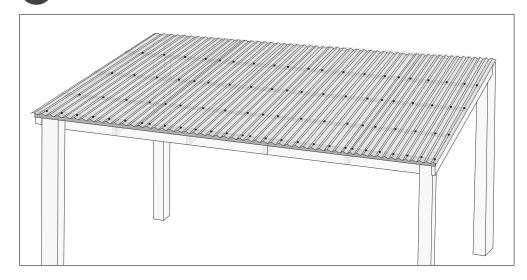
5 Fixing the first sheet



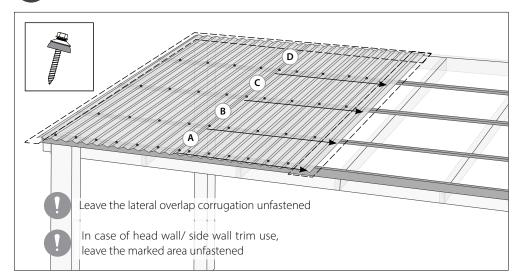
6 Setting & drilling the second sheet



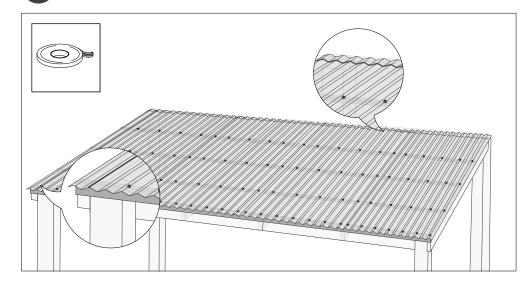
Repeat stages 6-7 until the pergola is fully covered



7 Fixing the second sheet



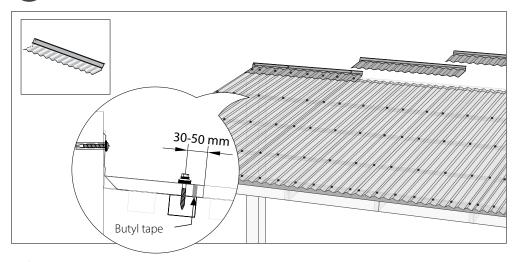
Use a butyl sealing tape between the sheet and the wall trim/ ridge cap accessory.

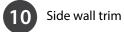


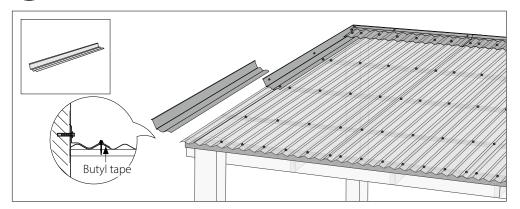
Installation - Finishing Accessories



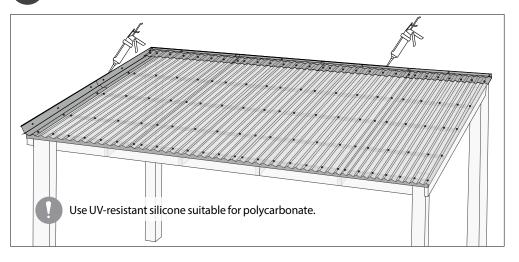
Head wall trim



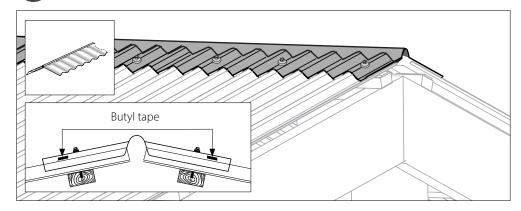




11 Silicone



12 Universal ridge cap





PALRAM H.Q.

Tel: +972 4 8459900 Fax: +972 4 8444012 palram@palram.com www.palram.com

PALRAM EUROPE LTD.

Tel: +44 1302 380777 Fax: +44 1302 380788 sales.europe@palram.com

PALRAM SOUTH AFRICA

Tel: +27 11 8731581 Fax: +27 11 8731814 sales.africa@palram.com

PALRAM INDIA PVT LTD

701, Tanishka, Near Growel's Mall, Akurli Road, Kandivali East, Mumbai 400101, India Tel. +91-22-28626880 Emai. palram.india@palram.com Web. www.palram.com





